

## Gold Nanoparticles AUP311

#### **Description and Applications:**

Gold nanoparticles have attracted great interests in the fields of biological and medical applications such as diagnosis of heart diseases, cancers, and infectious agents. Because of the unique surface plasmon resonance property, the surface of gold nanoparticles can be used for selective oxidation or reduce a reaction in certain cases and also can strongly absorb light (as the result of the SPR) which can efficiently be converted to heat. This makes it a useful tool for photothermal therapy of cancers or other diseases. The large surface area-to-volume ratio of gold nanoparticles enables their surface to be coated with hundreds of molecules, including therapeutics that can be used for drug delivery purposes. Also, gold has good electrical and thermal conductivity. Gold's capability to resist corrosion as well as its high electrical conductivity make it useful for forming contacts in electronic devices.

Characterization	
CAS	7440-57-5
Stock No.	AUP311
Molecular formula	Au
Molecular weight (g/mol)	196.97
Form	Water base colloid
Color	Red- Puce
Concentration	0.1 mg/mL
Functional group	Citrate
рН	6.1
Morphology	Spherical
Crystal structure	FCC
Size range (nm)	20-25
Total impurity (%)  Note: product specifications are subject	N/A t to amendment and may change over tin

Image of gold Nanocolloid (AUP311)



Safety:
Always use protective gloves and safety glasses.
Wash with soap and water after exposure.
Refer to MSDS prior to handling this material.


www.armina-eng.com Sales@armina-eng.com




Address: Floor 1, No 18.1, Danesh 1 St, Pardis Technology Park, Tehran, Iran






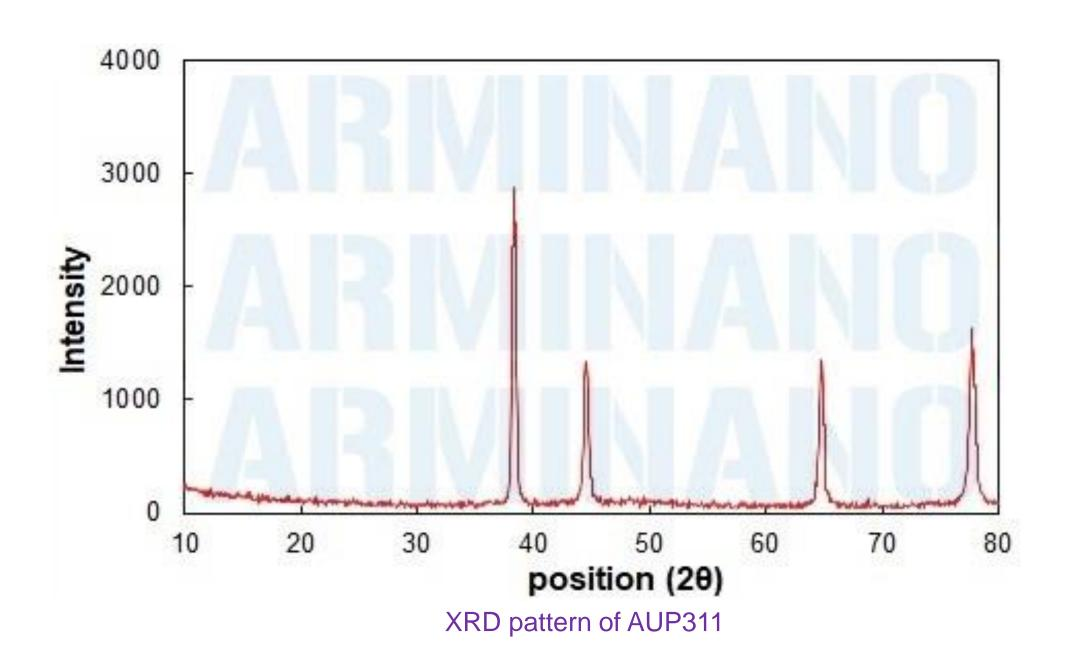


# Gold Nanoparticles AUP311





**TEM** images of AUP311

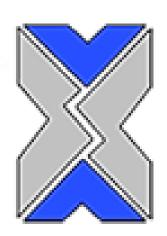




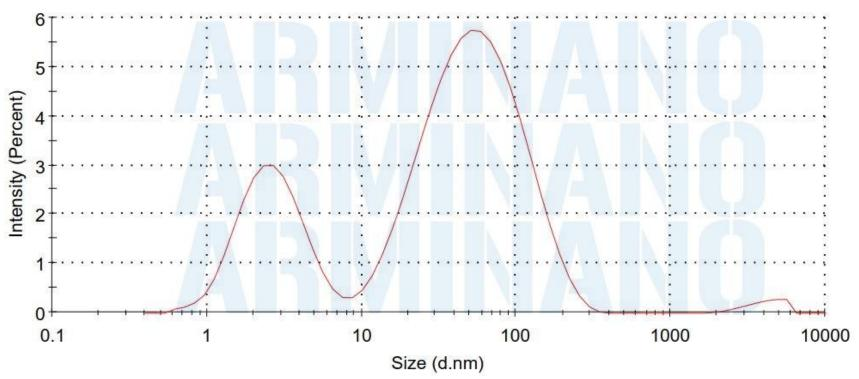
Address: Floor 1, No 18.1, Danesh 1 St, Pardis Technology Park, Tehran, Iran



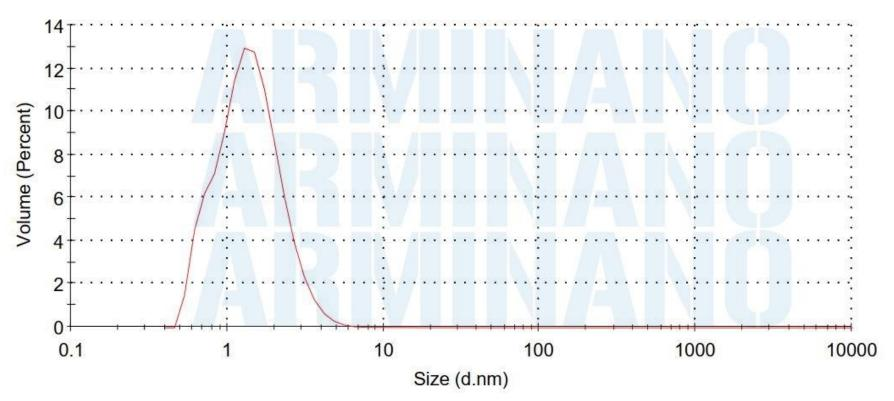




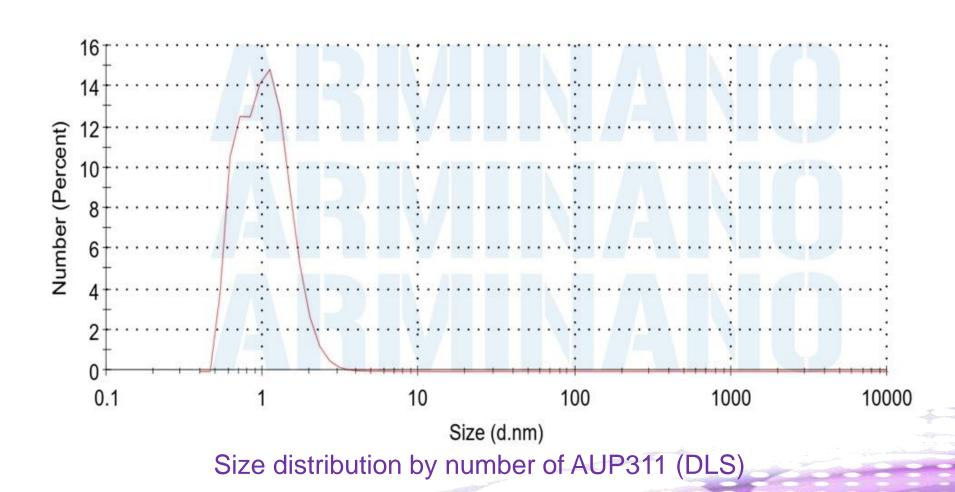
#### **Gold Nanoparticles AUP311**



Size distribution by intensity of AUP311 (DLS)



Size distribution by volume of AUP311 (DLS)



www.armina-eng.com




Address: Floor 1, No 18.1, Danesh 1 St, Pardis Technology Park, Tehran, Iran

Postal Code: 16541 20708 Telefax: +98 21 7625 1689

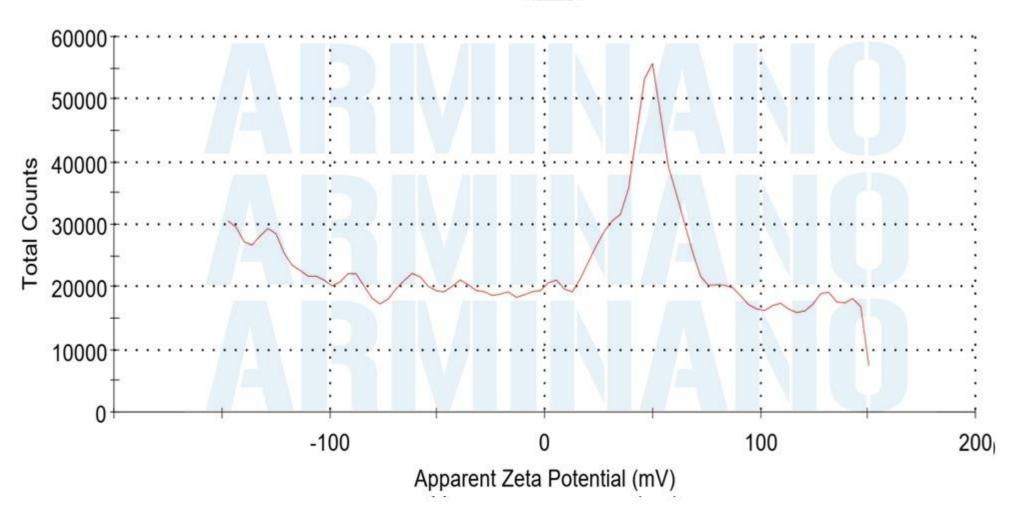


Sales@armina-eng.com

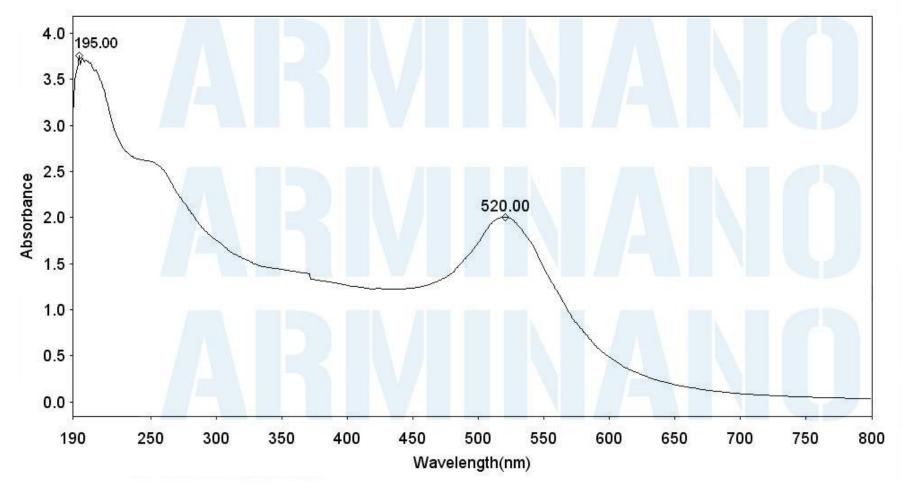




## Gold Nanoparticles AUP311



Zeta potential distribution of AUP311 (DLS)



UV- Visible Absorption spectra of AUP311

#### Storage:

Store at 4-18°C.

Do not freeze.

Avoid direct sunlight.

To disperse sedimented nanoparticles sonication could be used.

#### **Shelf life:**

When stored as specified the product is stable for at least 6 month.


www.armina-eng.com Sales@armina-eng.com



Address: Floor 1, No 18.1, Danesh 1 St, Pardis Technology Park, Tehran, Iran







## Gold Nanoparticles AUP311



ماره: ۲۶۰۶۳–۲۱۲ ریخ: ۱۴۰۲/۰۸/۳۰ وست: ندا د

بسمهتعالي



جناب آقای دکتر ابراهیم اکبرزاده

مدير عامل محترم شركت مهندسي پايدار ابتكار آرمينا

با سلام و احترام، به اطلاع می رساند، با توجه به بررسی انجام شده، محصول "کلوئید نانوفر رات طلا" با ضوابط فنی گروه ارزیابی و نظارت ستاد نانو مطابقت دارد. لذا به این محصول با کد ۲۷۱۹۳ از تاریخ ۲/۰۸/۲۹ به مدت دو سال "تأیید نانومقیاس" اعطا میشود.

علی طهاری مدیر عامل موسسه خدمات موسسه خدمات موسسه خدمات موسسه خدمات موسسه خدمات موسسه فناوری تا بازار ایرانیان

تهران - خبابان ستارخان - خبابان زنجان شمالی - کوی سیادت - پلاک ۶۵ تلفن: ۴۲۱۰۶ فکس: ۴۲۱۰۶۴۱۰ کد پستی: ۱۴۵۶۹۱۴۴۷۷ No.65, North Zanjan St., Satarkhan Ave., Tehran, Iran www.tmsc.ir info@tmsc.ir Tel: +98 21 63104

www.nanoproduct.ir www.htbs.ir www.tesc.ir www.patentoffice.ir

ارزیسایی محصولات وسعه خدمات تجاری سازی کریسندور صادرات کانسون پشت ایسران

www.armina-eng.com Sales@armina-eng.com



Address: Floor 1, No 18.1, Danesh 1 St, Pardis Technology Park, Tehran, Iran

